





## SMALL GRANTS PROGRAMME

**Least Developed Countries (LDCs)** 



**RESULTS FACTSHEET: 2016-2017** 

#### **RESULTS METHODOLOGY**

Results are presented for reporting year, July 1, 2016- June 30, 2017, based on reporting by 37 SGP LDC Programmes. A conservative methodological approach is used for results calculations using only GEF funded projects that were completed during the reporting year. 349 GEF funded projects were completed and results for these are presented in this factsheet.

### PORTFOLIO, 1 JULY 2016 - 30 JUNE 2017

NEW PROJECTS 387

COMPLETED PROJECTS 349

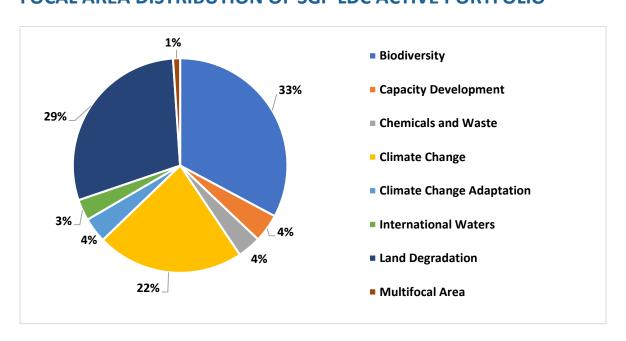
ONGOING PROJECTS 801

### FUNDING, ACTIVE PORTFOLIO OF GRANT PROJECTS FUNDED BY GEF

PROJECT FUNDING USD 22.2 millions

PROJECT LEVEL COFINANCING USD 19 millions

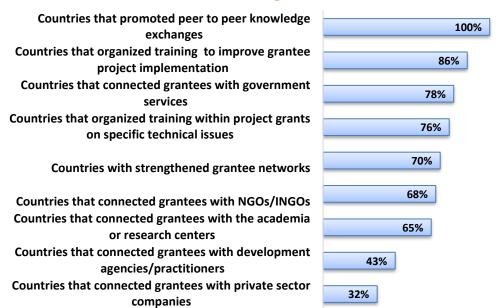
#### FOCAL AREA DISTRIBUTION OF SGP LDC ACTIVE PORTFOLIO



DEVELOPMENT RESULTS	
BIODIVERSITY	
Biodiversity: Projects completed - OP5 & OP6	98
Number of Protected areas (PAs)	29
Hectares of PAs	1,050,863
Number of ICCAs	55
Hectares of ICCAs	38,844
Sustainably produced biodiversity/agrobiodiversity products	117
Significant species with maintained or improved conservation status	91
Target landscapes/seascapes under sustainable use	65
Hectares of target landscapes/seascapes under sustainable use	1,028,228
CLIMATE CHANGE	
Climate Change Mitigation: Projects completed- OP5 & OP6	91
Countries addressing barriers to deployment of low-GHG technologies	10
Hectares with restoration and enhancement of carbon stocks initiated	3,437
Typologies of energy access solutions with scaling up/ replication	25
Households achieving energy access co-benefits (ecosystem effects, income, health)	12,626
LAND DEGRADATION	
Land degradation: Projects completed -OP5 &OP6	315
Community members with improved agricultural, land and water management practices	121,393
Hectares brought under improved agricultural, land and water management practices	26,895
Farmer leaders with successful demonstrations of agro-ecological practices	2,219
Farmer organizations/networks disseminating climate smart agro- ecological practices	387

nternational Waters: Projects completed - OP5 & OP6	19
Tons of land-based pollution reduced/ prevented from entering waterbodies	220
lectares of marine/coastal areas/fishing grounds sustainably managed	3,163
CHEMICALS AND WASTE	
Chemicals and Waste (including Mercury): Projects completed - OP5 & OP6	12
ilograms of pesticides reduced/prevented	5,400
ilograms of solid waste prevented/reduced (such as plastics, agricultural vaste)	154,800
ilograms of e-waste collected/recycled	287,600
ational networks on chemicals and waste management established/ crengthened	7
CAPACITY DEVELOPMENT	
Capacity development (stand-alone grant projects)- OP5 & OP6	21
CSOs with capacities developed/ improved	306
BOs with capacities developed/improved	193
eople with capacities developed/improved	3,307
GRANTMAKER PLUS	
Countries conducting CSO-Government Dialogue activities	14
Jumber of CSO- Government Dialogue platforms initiated	46
amber of each content branchage practical minutes	1,100
SO/CBO representatives involved in the dialogues	
	9

# Capacity Development Strategies used by SGP LDC Programmes



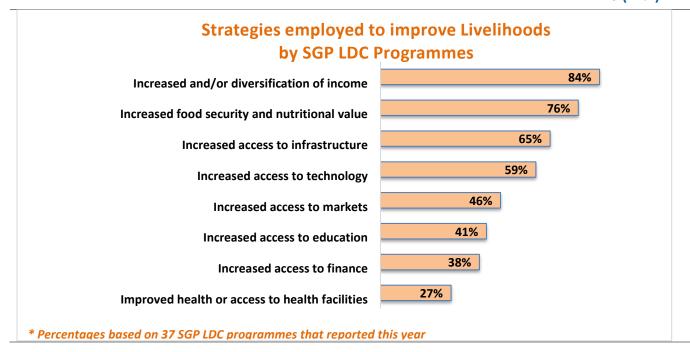
<sup>\*</sup> Percentages based on 37 SGP LDC Programmes that reported this year

SOCIAL INCLUSION	
Gender mainstreaming: Projects completed - OP5 & OP6	322
Countries that incorporated gender considerations in project design	84%
Countries that partner with women's organization	43%
Countries conducting gender analysis/assessment at country/project level	41%
Countries conducting gender mainstreaming training for grantees	54%
Countries producing 'how to' guidance on gender mainstreaming in community	
projects	16%
Countries using NSC gender check list for approval of projects	73%
Countries having project targets on gender issues	51%
Countries supporting networking/creation of women organizations at national	
level	27%
Countries connecting women group projects at the national level with regional/	
global networks	<b>35%</b>
Countries with gender mainstreaming strategy/ gender action plan for country	
programme	30%
Projects completed led by women (e.g. female project coordinator/ led by woman cooperative/ women group)	63

Indigenous people: Projects completed -OP5 & OP6	37
Indigenous leaders with higher capacities for organizing IP projects and strong representation in policy advocacy	573
Youth: Projects completed -OP5 & OP6	98
Youth organizations participating in SGP projects	62
Disabled persons organizations participating in SGP projects	7

### UPSCALING, REPLICATION AND POLICY INFLUENCE

Completed projects upscaled and replicated	42 (12%)
Completed projects with policy influence	27 (8%)
Completed projects improving livelihoods of communities	270 (77%)



# Use of market based initiatives to support sustainability of projects (% of SGP LDCs Portfolio)

(10 to 10 to	
Green products	38%
Ecotourism	38%
Payment for ecosystem services	11%
Microcredit schemes	27%
Revolving funds	38%

Contributions to Agenda 2030 and Sustainable Development Goals (% of SGP LDCs Portfolio)	
SDG 1: End poverty in all its forms everywhere	54%
SDG 2: End hunger, achieve food security and improved nutrition and promote sustainable agriculture	54%
SDG 3: Ensure healthy lives and promote well-being for all at all ages	32%
SDG 4: Ensure inclusive and equitable quality education and promote lifelong learning opportunities for all	11%
SDG 5: Achieve gender equality and empower all women and girls	68%
SDG 6: Ensure availability and sustainable management of water and sanitation for all	32%
SDG 7: Ensure access to affordable, reliable, sustainable and modern energy for all	49%
SDG 8: Promote sustained, inclusive and sustainable economic growth, full and productive employment and decent work for all	24%
SDG 9: Build resilient infrastructure, promote inclusive and sustainable industrialization and foster innovation	8%
SDG 10: Reduce inequality within and among countries	11%
SDG 11: Make cities and human settlements inclusive, safe, resilient and sustainable	3%
SDG 12: Ensure sustainable consumption and production patterns	19%
SDG 13: Take urgent action to combat climate change and its impacts	59%
SDG 14: Conserve and sustainably use the oceans, seas and marine resources for sustainable development	19%
SDG 15: Protect, restore and promote sustainable use of terrestrial ecosystems, sustainably manage forests, combat desertification, and halt and reverse land degradation and halt biodiversity loss	62%
SDG 16: Promote peaceful and inclusive societies for sustainable development, provide access to justice for all and build effective, accountable and inclusive institutions at all levels	3%
SDG 17: Strengthen the means of implementation and revitalize the global partnership for sustainable development	22%
OTHER EFFECTIVENESS MEASURES	
Knowledge products organized and shared across countries	37
Countries with Gender Focal Points	35
Countries with Youth Focal Points	34
Countries with Indigenous People Focal Points	13
Number of monitoring visits to projects	513